Technical data sheet

Mesh cable tray GR-Magic® 55 A2

Item number: 6001076



Mesh cable tray with shaped connector of side height 55 mm. No additional connection components are required for the mesh cable tray, it is simply interlocked. The grid width is 50 x 100 mm (exception: GRM 55/50 = 20 x 100 mm).

Magnetic shield insulation without cover 15 dB, with cover 25 dB.



A2	Stainless steel

Bright, treated 2B

Master data

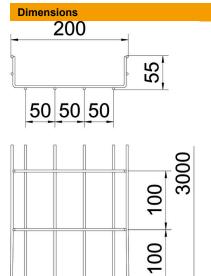
Item number	6001076
Description 1	Mesh cable tray GRM
Manufacturer	OBO
Dimension	55x200x3000
Colour	stainless steel
Material	Stainless steel
Surface	Bright, treated
Surface standard	
Smallest sales unit	3
Unit of quantity	Metre
Weight	99 kg
Weight unit	kg/100 m
CO Footprint (GWP) Cradle-to- Gate	4,9968 kg COe / 1 Meter

Technical data sheet

Mesh cable tray GR-Magic® 55 A2

Item number: 6001076





3,000 mm
200 mm
7.87 in
55 mm
2.17 in
200 mm
58 mm

	Tec	hnio	cal	data
--	-----	------	-----	------

Connector version	Integrated connector
Mounting system fastening type	Floor Ceiling Wall
Maintain electrical functions	yes
Integrated partition	Without
Usable cross-section	87 cm ²
Usable cross-section	8700 mm ²
Profile shape	U-shaped
Rustproof steel, pickled	yes
Screwless connector	yes
Load test type according to IEC 61537	Туре II
Type of connector, cable support system	Click fastening

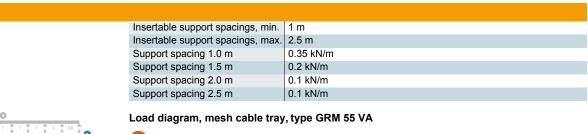
Technical data sheet

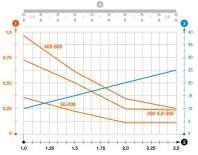
Mesh cable tray GR-Magic® 55 A2

Item number: 6001076

Loads







- Permitted cable tray/ladder load in kN/m without man load
- 2 Support width in m
- 3 Rail bend in mm at permitted kN/m
 - Load scheme during testing
 - Load curve with cable tray/ladder width in mm
 - Strut bend curve according to support width