Technical data sheet US 3 support A2

Item number: 6342413





Suspended support (U profile) of dimensions 50 x 30 mm with welded head plate.

For fastening to horizontal concrete ceilings and steel girders. For bracket widths of 400 mm or more, or if the bracket is mounted at the end of a suspended support, we recommend the use of the spacer, type DSK 25.



A2

Stainless steel

2B

Bright, treated

Master data

Item number	6342413
Туре	US 3 K 80 A2
Description 1	Support
Description 2	with welded head plate
Manufacturer	OBO
Dimension	50x30x800
Colour	stainless steel
Material	Stainless steel
Surface	Bright, treated
Surface standard	
Smallest sales unit	1
Unit of quantity	Piece
Weight	123 kg
Weight unit	kg/100 pc.
CO2 Footprint (GWP) Cradle-to- Gate	7,8385 kg CO2e / 1 Piece

Technical data sheet US 3 support A2





Dimensions 130 100 100 100 100 111 2 50

Length	800 mm
Width	50 mm
Height	30 mm

Technical data

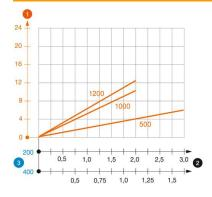
Version for	U profile
Bracket length 200	2.1 kN
Bracket length 400	1.1 kN
Maintain electrical functions	no
Material thickness	2 mm
Maximum tensile load	5 kN

Technical data sheet US 3 support A2



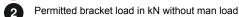


Loads



Load diagram, U support, type US 3 K

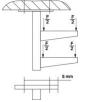
Bending of the end of the suspended support at permitted bracket load



Bracket length in mm

Load curves with support lengths in mm

Characteristic anchor load values for US 3 K suspended support Single-sided load



	Max. load [kN]					
	Bracket width [mm]					
Anchor type	110%	210	310	410		
BZ3 8x75/0-20	2.18	1.59	1.25	1.02		
BZ3 10x90/0-30	3.05	2.00	1.49	1.18		

Max. total load F = cable weight + cable tray + bracket + suspended support. The tabular values for double-sided loads take the available axis spacing ai = 10 cm into account. The stated values are based on uncracked concrete of compressive strength C20/25. Please comply with the installation conditions of ETA(anchors).